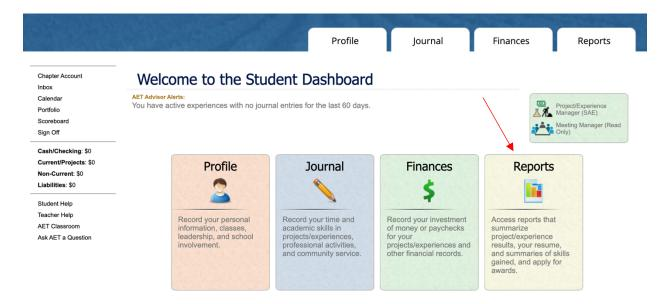
## **North Carolina FFA Association**

State Degree Application Instructions

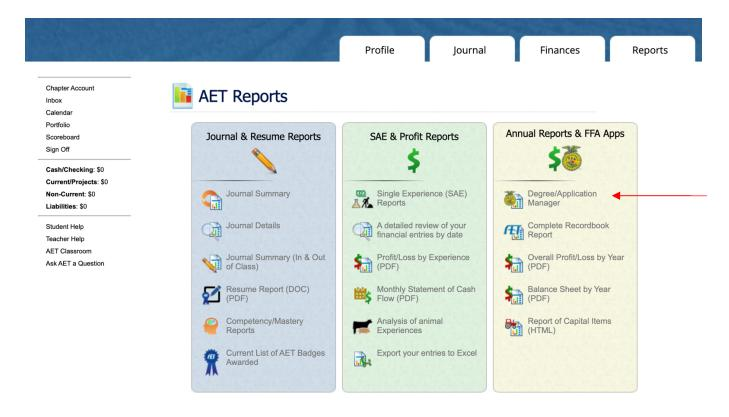


Students can access the NC FFA State Degree application through their AET account.

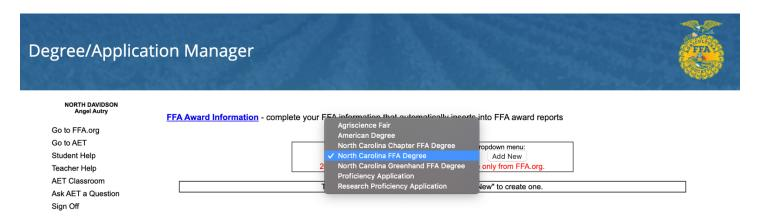
Once they log in, they should go to their student dashboard. From there, click on the "Reports" block.



Once the "AET Reports" page is open, click on the "Degree/Application Manager" link in the "Annual Reports & FFA Apps" block.



When the Degree/Application Manager page opens, there is a drop-down menu of new applications. Select "North Carolina FFA Degree" from the drop-down menu and click "Add New."



Now the student can begin inputting their information. If they have already entered SAE information in The AET, it will automatically transfer to their State Degree application.

Applications are submitted to the state on The AET. In the chapter account, click on the "Reports" tab, then "FFA Awards Degree/Application Manager" in the "Reports and Submissions" box. Under the Student Finder box, click the "State Submissions Lists and Feedback" button. Here you can add the applications for your chapter by searching the version number or browsing your applications.

