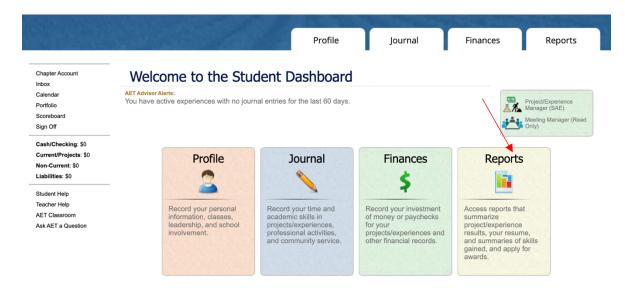
North Carolina FFA Association

American Degree Application Instructions

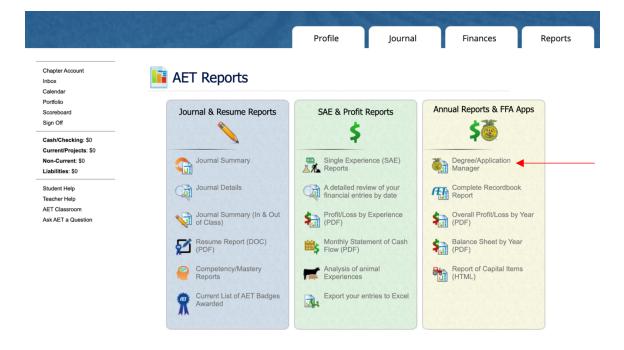


Students can access the American Degree application through their AET account.

Once they log in, they should go to their student dashboard. From there, click on the "Reports" block.



Once the "AET Reports" page is open, click on the "Degree/Application Manager" link in the "Annual Reports & FFA Apps" block.

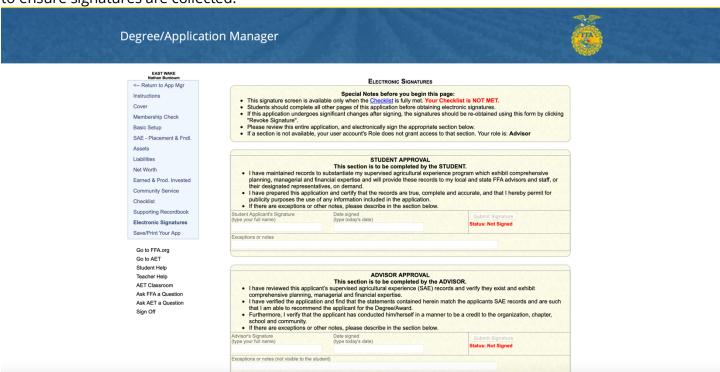


When the Degree/Application Manager page opens, there is a drop-down menu of new applications. Select "American Degree" from the drop-down menu and click "Add New."

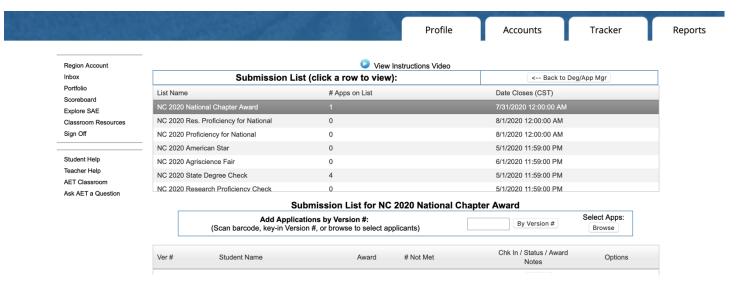
Degree/Application M	lanager	
EAST WAKE Fails Burnett Go to FA.Org Go to A.ET Student Help Teacher Help AET Classroom Ask AET a Question Sign Off	Agriscience Fair Agriscience Fair Agriscience Fair Agriscience Fair Agriscience Fair Agriscience Fair North Carolina Chapter FFA Degree North Carolina FFA Degree North Carolina Greenhand FFA Degree Proficiency Application Research Proficiency Application	dropdown menu: Add New e only from FFA.org. New to create one.

Now the student can begin inputting their information. If they have already entered SAE information in The AET, it will automatically transfer to their American Degree application.

There are electronic signatures for this application. Please be sure to input the correct email addresses to ensure signatures are collected.



Advisors: Applications are submitted to the state on The AET. In the chapter account, click on the "Reports" tab, then "FFA Awards Degree/Application Manager" in the "Reports and Submissions" box. Under the Student Finder box, click the "State Submissions Lists and Feedback" button. Here you can add the American Degree applications for your chapter by searching the version number or browsing your applications.



Additional information about American Degrees can be found here: https://www.ffa.org/participate/awards/american-ffa-degree/